

# Serial Port Connection Guide to Uniview Cameras



Title:	Serial Port Connection Guide to Uniview Cameras	Version:	V1.1
Product:	IPC	Date	9/26/2023


# **Serial Port Connection Guide to Uniview Cameras**


# **Description**

A serial cable connection applies to circumstances when a camera goes hung and when normal methods for accessing the camera do not work. It is usually for maintenance purposes.

# **Preparation**

#### 1. Serial board & serial to USB cable

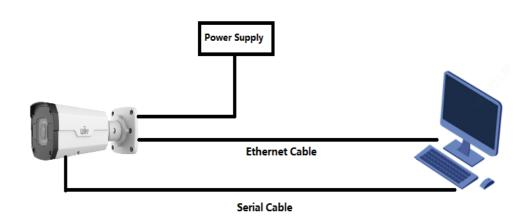







Title:	Serial Port Connection Guide to Uniview Cameras	Version:	V1.1
Product:	IPC	Date	9/26/2023


#### 2. Device Connection



#### 3. Locations of serial port for different cameras:

#### **Bullet Camera**







Title:	Serial Port Connection Guide to Uniview Cameras	Version:	V1.1
Product:	IPC	Date	9/26/2023

uniview

uniview

#### IPC25XX



# IPC25XX(Thermal)



IPC24XX



IPC26XX



#### Mini Bullet Camera







2122L 2125LE


2315SB



Title:	Serial Port Connection Guide to Uniview Cameras	Version:	V1.1
Product:	IPC	Date	9/26/2023

#### **Dome Camera**

# Dome(Economic)



# Dome(Pro)



**Turrent** 



Fisheye



#### **PTZ Positioner**

# 



Title:	Serial Port Connection Guide to Uniview Cameras	Version:	V1.1
Product:	IPC	Date	9/26/2023

#### **PTZ Camera**







**Mini PTZ** 



**Active Deterance PTZ** 



#### Multi-lens / Panoramic Camera

#### **Multi-lens**



#### **Panoramic**

